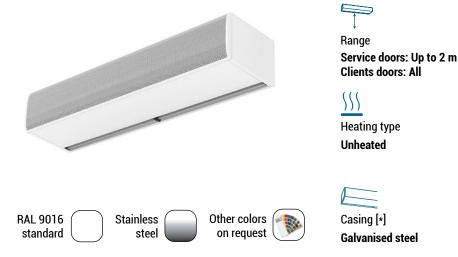


Technical Features



Airflow / Length 2700 - 7200 m³/h 1 m to 3 m

Heating capacity

+ IR remote control (Optional Clever Control)

Fans

Centrifugal

5-speed

Control

Inlet grille

Circular perforated

Outlet lamellas

Aluminium, airfoil type

Adjustable 0-15° each side

Plug&Play Advanced PRO

[*] Customizable dimensions on request

FLY K air curtain generates a high-velocity air jet that minimizes the entry of insects into buildings through commercial doors and industrial service doors, such as food establishments and industries, hospitals or clean areas.

Works with EC Double-inlet centrifugal fans driven by an external rotor motor and low noise level, with very low consumption efficiency fans. With a compact and stylish design, and large perforated inlet grille avoiding intensive maintenance.

Advanced Plug&Play control. Includes: Advanced PRO control with LCD display, door contact, 7m RJ45 cable and remote control. Optional: Clever control (programmable, automatic, intelligent, energy saving, Modbus RTU for BMS...)

Air curtain not prepared for outdoor installation. In this case, it is necessary to select an air curtain from the Fly KBB range with the required preparation.

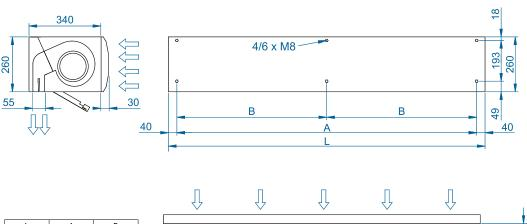
W UNHEATED

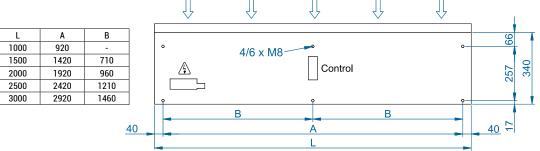
Model	Airflow m³/h	Ventilation power 230V~50/60Hz kW	Ventilation current 230V~50/60Hz A	Noise Level (5 m) dB(A)	Weight kg
FLY K 1000 A	2700	0,213	1,86	61	37
FLY K 1500 A	3600	0,284	2,48	62	56
FLY K 2000 A	5400	0,426	3,72	63	71
FLY K 2500 A	6300	0,497	4,34	64	78
FLY K 3000 A	7200	0,568	4,96	65	86






Dimensions







According to standard NSF-37-2012, the maximum installation height in **service doors** is the speed profile point at 8,14m/s plus 0,9m.

So FLY K can be used in service doors until 1,15m + 0,9m = 2,05m

Optional accessories

Supports and installation



Wall rail support SPWR



Silentblock supports SPANG-SIL / SLB



Suspension cables SPCT



Omega wall support

Control



ADVANCED PRO
Included



IR Control

✓ Included



RJ45 Cable
✓ Included



Clever Control Kit

Sensors



Mechanical door contact



Magnetical door contact

Included



External Temperature Sensor (Clever Control)

CAD drawings, BIM files, installation manuals and other documentation





